ARCHITECTURAL





COLOR CHART

SIGNATURE® 200 STANDARD COLORS **Siliconized Polyester** Polar White is a Straight Polyester.



<text>

Final color selection should be made from metal color chips.

SIGNATURE®	300
STANDARD COLORS	

Polyvinylidene Fluoride (PVDF); Low Gloss

**Minimum quantities and/or extended lead times required. Please inquire.

HARBOR BLUE	COLONIAL RED	MEDIUM BRONZE	PACIFIC BLUE	NATURAL PATINA**
SNOW WHITE	SLATE GRAY	ALMOND	MIDNIGHT BRONZE	CLASSIC GREEN
EVERGLADE**	BROWNSTONE	TUNDRA	SPRUCE**	HUNTER GREEN
BRITE RED**	BONE WHITE			

SIGNATURE® 300 METALLIC

Metallic coatings are directional. Panels and trim must be installed oriented in the same direction to prevent perceived shade variances.



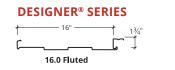
COPPER METALLIC**

SILVER METALLIC

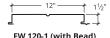


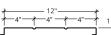
Project: LIFE 360 CHURCH

MASTERLINE 16® in PACIFIC BLUE and SLATE GRAY

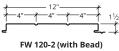


FW-120

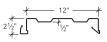




FW 120-1 (with Bead)



NUWALL®



SHADOWRIB[®] 3" 11/5" 51/4" -

CLASSIC® SERIES

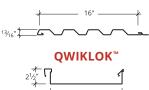


ARTISAN® SERIES

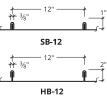


L-12 (with Beads)

MASTERLINE 16®



CRAFTSMAN[™] SERIES



161/2" also available

SUPERLOK®

Field Seamed System

12" also available

FLEXLOC®



7.2 PANEL



STANDING SEAM: Vertical Leg



Trapezoidal Leg







DOUBLE-LOK®



CURVED BATTENLOK®







For complete performance specifications, product limitations and disclaimers, please consult MBCI's Paint warranties.

Upon receipt of payment in full, these warranties are available by request for all painted prime products. Contact your local MBCI Sales Representative or visit mbci.com for sample copies.

© 2023 MBCI, part of Cornerstone Building Brands, Inc. ALL RIGHTS RESERVED. 0705209991178/RevA/MS/0423